Trustworthy Machine Learning

Adversarial Examples and Heuristic Adversarial Learning

Sangdon Park POSTECH

Intriguing Properties of Neural Networks

Intriguing properties of neural networks

Christian Szegedy Wojciech Zaremba Google Inc. New York University Ilya SutskeverJoan BGoogle Inc.New York B

Joan Bruna New York University

Dumitru Erhan Google Inc. Ian Goodfellow University of Montreal

New York University Facebook Inc.

Rob Fergus

Abstract

Deep neural networks are highly expressive models that have recently achieved state of the art performance on speech and visual recognition tasks. While their expressiveness is the reason they succeed, it also causes them to learn uninterpretable solutions that could have counter-intuitive properties. In this paper we report two such properties.

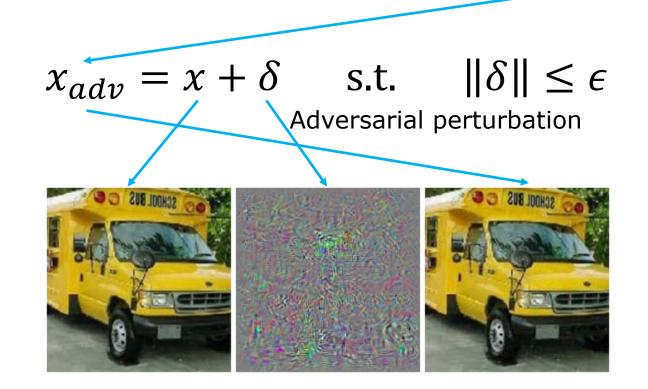
First, we find that there is no distinction between individual high level units and random linear combinations of high level units, according to various methods of unit analysis. It suggests that it is the space, rather than the individual units, that contains the semantic information in the high layers of neural networks.

Second, we find that deep neural networks learn input-output mappings that are fairly discontinuous to a significant extent. We can cause the network to misclassify an image by applying a certain hardly perceptible perturbation, which is found by maximizing the network's prediction error. In addition, the specific nature of these perturbations is not a random artifact of learning: the same perturbation can cause a different network, that was trained on a different subset of the dataset, to misclassify the same input.


One of 35 papers, presented at 2nd International Conference on Learning Representations (ICLR), held in 2014

Adversarial Examples

The second property is concerned with the stability of neural networks with respect to small perturbations to their inputs. Consider a state-of-the-art deep neural network that generalizes well on an object recognition task. We expect such network to be robust to small perturbations of its input, because small perturbation cannot change the object category of an image. However, we find that applying an *imperceptible* non-random perturbation to a test image, it is possible to arbitrarily change the network's prediction (see figure 5). These perturbations are found by optimizing the input to maximize the prediction error. We term the so perturbed examples "adversarial examples".



Why "Intriguing"?




• The adversarial perturbation is "imperceptible".

- Adversarial examples with larger perturbation provides trivial results.
- The maxim perturbation value: e.g., $\frac{8}{255} \approx 0.03$
- The adversarial examples are transferable.

Why "Intriguing"?

 There exists one adversarial perturbation that makes the most images being misclassified



Universal adversarial perturbations (CVPR17)

Contents

• How to generate adversarial examples?

- How to (heuristically) learn a robust network to adversarial examples?
- What is the cause of adversarial examples?

• Is it practical?

Generating Adversarial Examples

High-level Objective

$$\max_{\delta \in S} \ell(f, x + \delta, y)$$

- (*x*, *y*): a labeled example
- *f* : a classifier
- $\ell(f, x, y)$: loss
- S: a set of perturbations
- $x + \delta$: an adversarial example that is misclassified by f

FGSM: Fast Gradient Sign Method

THE LINEAR EXPLANATION OF ADVERSARIAL EXAMPLES

Published as a conference paper at ICLR 2015

EXPLAINING AND HARNESSING Adversarial Examples

Ian J. Goodfellow, Jonathon Shlens & Christian Szegedy
Google Inc., Mountain View, CA
{goodfellow, shlens, szegedy}@google.com

ABSTRACT

Several machine learning models, including neural networks, consistently misclassify *adversarial examples*—inputs formed by applying small but intentionally worst-case perturbations to examples from the dataset, such that the perturbed input results in the model outputting an incorrect answer with high confidence. Early attempts at explaining this phenomenon focused on nonlinearity and overfitting. We argue instead that the primary cause of neural networks' vulnerability to adversarial perturbation is their linear nature. This explanation is supported by new quantitative results while giving the first explanation of the most intriguing fact about them: their generalization across architectures and training sets. Moreover, this view yields a simple and fast method of generating adversarial examples. Using this approach to provide examples for adversarial training, we reduce the test set error of a maxout network on the MNIST dataset.

FGSM

Objective:

$$\max_{\delta: \|\delta\|_{\infty} \le \epsilon} \ell(f, x + \delta, y)$$

Solution:

$$\delta = \epsilon \cdot sign(\nabla_x \ell(f, x, y))$$

• Intuition: Linearize the loss function around the parameter *f*.

FGSM: Optimality Analysis

• Tayler expansion of a function f(x) at a:

$$f(x) \approx f(a) + \frac{f'(a)}{1!}(x - a) + \frac{f''(a)}{2!}(x - a)^2 + \cdots$$

• The first order Tayler expansion of loss at an example x :

$$\ell(f, x + \delta, y) =: \ell(x + \delta) \approx \ell(x) + \nabla_x \ell(x)^T \delta$$

FGSM: Optimality Analysis

• The first order Tayler expansion of loss at an example x_0 :

$$\ell(f, x + \delta, y) =: \ell(x + \delta) \approx \ell(x) + \nabla_x \ell(x)^T \delta$$

We have

$$\max_{\delta: \|\delta\|_{\infty} \leq \epsilon} \ell(f, x + \delta, y) \approx \max_{\delta: \|\delta\|_{\infty} \leq \epsilon} \ell(x) + \nabla_{x} \ell(x)^{T} \delta$$

- Clearly linear
- Use the standard Lagrangian multiplier method

Solution:

$$\delta = \epsilon \cdot sign(\nabla_x \ell(x))$$

FGSM Results

Error: 1.6%

З Ŧ n ス ァフ*フ* 3 1 **フ** 7 3 7 73733733

1 17 7 5 3 6 7 7 ててるるフライフ

Error: 99% (FGSM with $\epsilon = 0.25$)

- Results with a linear model
 - FGSM generates optimal perturbations.

General Framework

Gradient regularization family (1/2)

$$\delta = \epsilon \cdot sign(\nabla_x \ell(f, x, y)) \left(\frac{\nabla_x \ell(f, x, y)}{\|\nabla_x \ell(f, x, y)\|_{p^*}} \right)^{\frac{1}{p-1}}$$

•
$$p^*$$
 is the dual of p, i.e., $\frac{1}{p^*} + \frac{1}{p} = 1$.

General Framework

Gradient regularization family (2/2)

$$\lim_{p \to \infty} \epsilon \cdot sign(\nabla_x \ell(f, x, y)) \left(\frac{\nabla_x \ell(f, x, y)}{\|\nabla_x \ell(f, x, y)\|_{p^*}} \right)^{\frac{1}{p-1}}$$

$$= \epsilon \cdot sign(\nabla_x \ell(f, x, y)) \left(\frac{\nabla_x \ell(f, x, y)}{\|\nabla_x \ell(f, x, y)\|_1} \right)^0$$

$$= \epsilon \cdot sign(\nabla_x \ell(f, x, y))$$

$$\downarrow$$
We have EGSM!

"Iterative" FGSM

- FGSM finds an adversarial example under the "linear" assumption
- The loss landscape is more complex
 - "Iterative" FGSM (by Google)
 - ADVERSARIAL MACHINE LEARNING AT SCALE (ICLR2017)
 - Project Gradient Descent (PGD)
 - Towards Deep Learning Models Resistant to Adversarial Attacks (ICLR2018)

PGD

One-step attack

$$x + \epsilon \cdot sign(\nabla_x \ell(f, x, y))$$

Multi-step attack

$$x^{t+1} = \prod_{x+S} (x^t + \alpha \cdot sign(\nabla_x \ell(f, x, y)))$$

Adversarial Training

Objective:

$$\min_{f} E\left[\max_{\delta \in S} \ell(f, x + \delta, y)\right]$$

Approximate via an attack algorithm (e.g., PGD)

Simple	Wide	Simple	Wide	Simple	Wide
92.7%	95.2%			79.4%	
27.5%	32.7%	90.9%	95.1%		
0.8%	3.5%	0.0%	0.0%		
lard tra	ining	(b) FGSM	training	g (c) PGD	training
	92.7% 27.5% 0.8%	SimpleWide92.7%95.2%27.5%32.7%0.8%3.5%lard training	1 1 92.7% 95.2% 87.4% 27.5% 32.7% 90.9% 0.8% 3.5% 0.0%	92.7%95.2%87.4%90.3%27.5%32.7%90.9%95.1%0.8%3.5%0.0%0.0%	1 1 <th1< th=""> <th1< th=""> <th1< th=""> <th1< th=""></th1<></th1<></th1<></th1<>

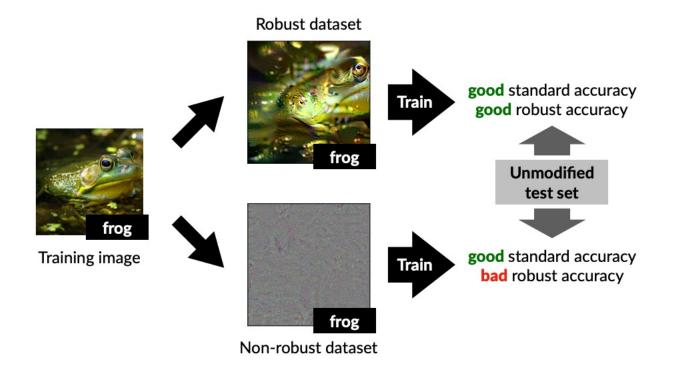
What's the Cause of Adversarial Examples?

Adversarial vulnerability is a direct result of sensitivity to well-generalizing features in the data.

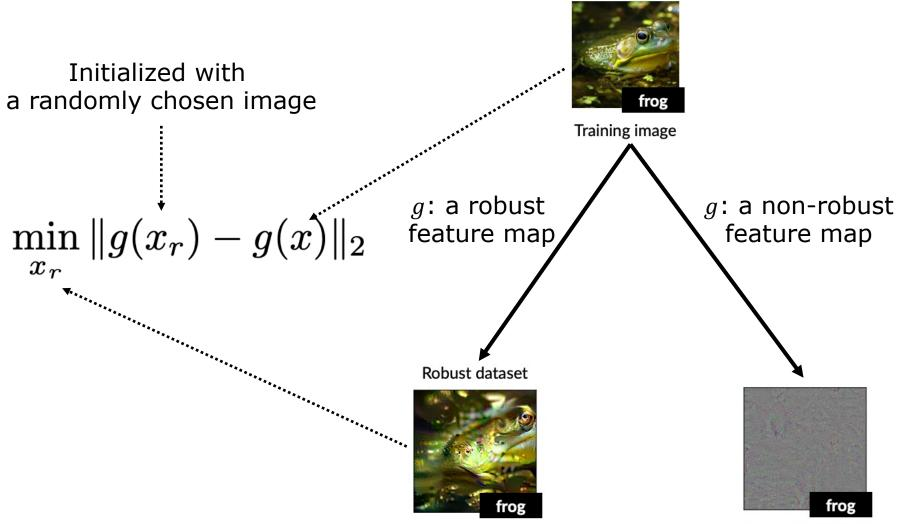
NeurIP					
Adversarial Exam	ples are not Bugs	s, they are Features			
Andrew Ilyas* MIT ailyas@mit.edu	Shibani Santurkar * MIT shibani@mit.edu	Dimitris Tsipras * MIT tsipras@mit.edu			
Logan Engstrom* MIT engstrom@mit.edu	Brandon Tran MIT btran1150mit.edu	Aleksander Mądry MIT madry@mit.edu			
	Abstract				
the reasons for their exist that adversarial examples <i>features</i> : features (derive predictive, yet brittle and these features within a th istence in standard datas	ve attracted significant attention ence and pervasiveness remain can be directly attributed to the d from patterns in the data dis d (thus) incomprehensible to be neoretical framework, we estable ets. Finally, we present a sim- nena we observe in practice to	a unclear. We demonstrate the presence of <i>non-robust</i> stribution) that are highly humans. After capturing plish their widespread ex- ple setting where we can			

Experiment Setup

Claim: There are two features: (1) robust features and (2) non-robust features; the non-robust features contribute to adversarial examples!



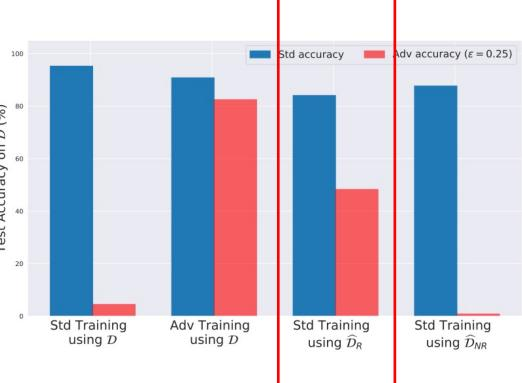
How to Construct Datasets



Non-robust dataset

Results





The standard model picks (noisy-looking) non-robust features to classify images; thus, it is susceptible to adversarial perturbations.

Wait! Practical?




How can an attacker inject an adversarial example in practice?

Adversarial Glasses



(a) "Milla Jovovich"



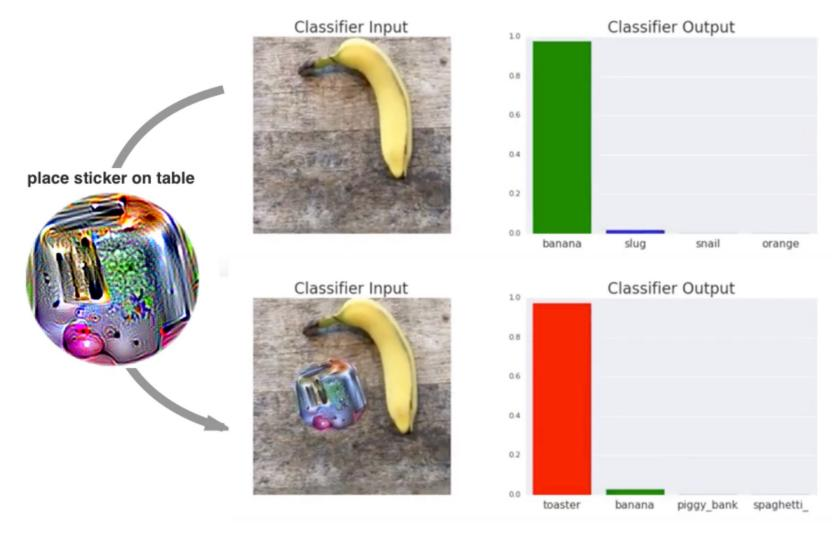
(b) Eyeglass frame



(c) Impersonating "Milla Jovovich"

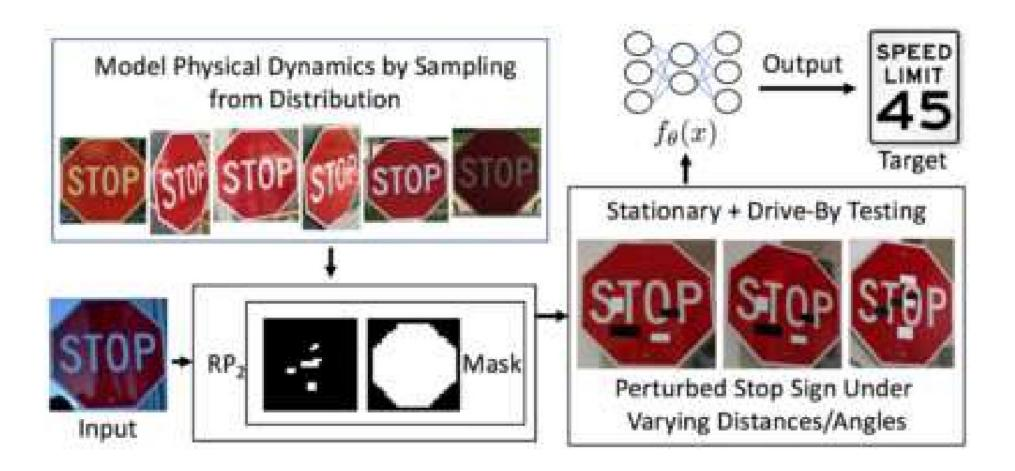
Accessorize to a Crime: Real and Stealthy Attacks on State-of-the-Art Face Recognition (CCS16)

Adversarial Patch



Adversarial Patch (NIPS17 Workshop)

Physical Adversarial Examples



Black-Box Attacks

• What if we don't have a target model?

$$\min_{\delta} \ \ell_y(\mathbf{x} + \delta) \text{ subject to: } \|\delta\|_2 < \rho, \text{queries} \le B$$

Algorithm 1 SimBA in Pseudocode

```
1: procedure SIMBA(\mathbf{x}, y, Q, \epsilon)
           \delta = \mathbf{0}
 2:
                                                                                                Observation: random noise in low
 3:
           \mathbf{p} = p_h(y \mid \mathbf{x})
           while \mathbf{p}_y = \max_{y'} \mathbf{p}_{y'} \mathbf{do}
                                                                                                frequency space is more likely to be
 4:
                Pick randomly without replacement: \mathbf{q} \in Q^{\mathbf{A}}
 5:
                                                                                                adversarial
                for \alpha \in {\epsilon, -\epsilon} do
 6:
                      \mathbf{p}' = p_h(y \mid \mathbf{x} + \delta + \alpha \mathbf{q})
 7:
                      if \mathbf{p}_y' < \mathbf{p}_y then
 8:
                            \delta = \delta + \alpha \mathbf{q}
 9:
                           \mathbf{p} = \mathbf{p}'
10:
                            break
11:
            return \delta
```

Conclusion

- Small adversarial perturbations degrade the perforance of predictors.
- Adversarial perturbations are realizable.
 - Phyiscal adversarial examples
 - Eyeglass
 - Adversarial patch
- Even without complete knowledge on a model, we can generate adversarial perturbations.
- How can we learn a neural network that is robust to adversarial perturbations with guarantees?